## Cycladic Circle Sconce 14"

**Classic Series** 

LED Dim to Warm 3000K

14"DIA x 2"D

## Environment

Dry indoor

## Weight

7 lbs Power Consumptiom: Wattage

14 watts

Lumen Output (estimated)

700 lumens

## Power Consumption: Voltage

120V (220V and 277V on request)

### Lead time

Approximately 14 -16 weeks Special terms available upon request

#### Finish

Corian<sup>™</sup> Glacier White

Dimming Protocol

TRIAC or 1-10v

# Trasformer Mounting

Remote


90

## Mounting Description

Fixture can be mounted in 2 orientations

#### Shipping





## Cycladic Circle Sconce 14"

Antique Brass

LED Dim to Warm 3000K

14"DIA x 2"D

## Environment

Dry indoor

## Weight 14 lbs

Power Consumptiom: Wattage

14 watts

Lumen Output (estimated)

700 lumens

## Power Consumption: Voltage

120V (220V and 277V on request)

#### Lead time

Approximately 12-14 weeks Special terms available upon request

#### Finish

Antique brass

Dimming Protocol

Triac or 1-10v

## Trasformer Mounting

Remote

CRI

### 90 Mounting Description

Fixture can be mounted in 2 orientations

## Shipping



## Cycladic Circle Sconce 14"

Black Brass

LED Dim to Warm 3000K

14"DIA x 2"D

## Environment

Dry indoor

## Weight

14 lbs Power Consumptiom: Wattage

14 watts

Lumen Output (estimated)

700 lumens

Power Consumption: Voltage

120V (220V and 277V on request)

### Lead time

Approximately 12-14 weeks Special terms available upon request

### Finish

Black brass

Dimming Protocol

Triac or 1-10v


## Trasformer Mounting Remote

90

#### Mounting Description

Fixture can be mounted in 2 orientations

### Shipping



## Cycladic Circle Sconce 24"

**Classic Series** 

LED Dim to Warm 3000K

24"DIA x 21/2"D

## Environment

Dry indoor

## Weight

13 lbs

## Power Consumptiom: Wattage

20 watts

Lumen Output (estimated)

1000 lumens

## Power Consumption: Voltage

120V (220V and 277V on request)

## Lead time

Approximately 16-18 weeks Special terms available upon request

#### Finish

Corian<sup>™</sup> Glacier White

Dimming Protocol

TRIAC or 1-10v

# Trasformer Mounting

Remote


90

#### Mounting Description

Fixture can be mounted in 2 orientations

#### Shipping





## Cycladic Circle Sconce 24"

Antique Brass

LED Dim to Warm 3000K

24"DIA x 2 1/2"D

## Environment

Dry indoor

## Weight

30 lbs

# Power Consumptiom: Wattage

20 watts

Lumen Output (estimated)

1000 lumens

# Power Consumption: Voltage

120V (220V and 277V on request)

## Lead time

Approximately 12-14 weeks Special terms available upon request

#### Finish

Antique brass

Dimming Protocol

TRIAC or 1-10v

## Trasformer Mounting

Remote

CRI

## 90+ Mounting Description

Fixture can be mounted in 2 orientations

### Shipping



# Cycladic Circle Sconce 24"

Black Brass

LED Dim to Warm 3000K

24"DIA x 2 1/2"D

## Environment

Dry indoor

# Weight

30 lbs

## Power Consumptiom: Wattage

20 watts

Lumen Output (estimated)

1000 lumens

# Power Consumption: Voltage

120V (220V and 277V on request)

## Lead time

Approximately 12-14 weeks special terms available upon request

### Finish

Black brass

Dimming Protocol

TRIAC or 1-10v

# Trasformer Mounting

Remote

**CRI** 90

## Mounting Description

Fixture can be mounted in 2 orientations

#### Shipping

